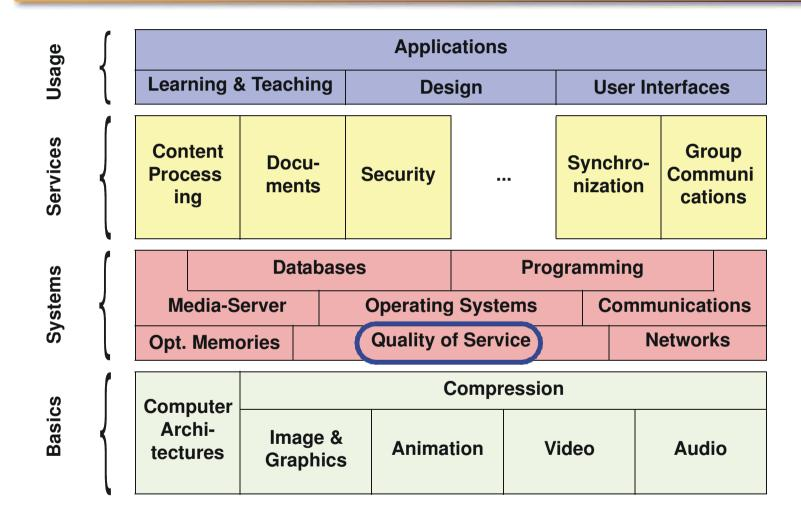
3. Quality of Service

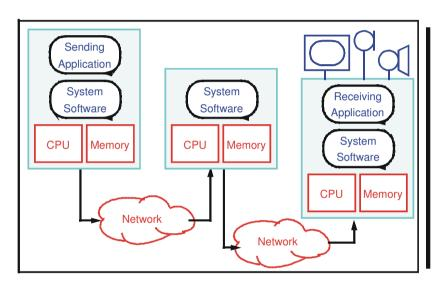


Content

- 3.1 Motivation
- 3.2 Characteristics of Real-Time / Multimedia Systems
- 3.3 QoS Definition
- 3.4 Resources
- 3.5 Providing QoS
- 3.6 QoS Architectures

3.1 Motivation

Kinds of systems we are dealing with are



Local

- Harddisk recording
- Interactive DVD
- Computer based training

Distributed

- Conferencing
- Video on demand
- IP-Telephony

Basic terminology

- Resources
- Realtime
- Quality of Service

What and how much of it do we need, and how do we describe that?

Motivation for QoS

A QoS model and its implications

- QoS specification
- QoS calculation
- QoS enforcement

QoS has different implications in different fields:

- Operating system / Resource scheduling
- File system organization
- Compression
- Communication system support
- Media synchronization
- User Interface
- and more ...

3.2 Characteristics of Real-Time / Multimedia Systems

Real-time System:

"A system in which the correctness of a computation depends not only on obtaining the right result, but also upon providing the result on time."

Real-time Process:

"A process which delivers the results of the processing in a given time-span."

Real-time applications - examples

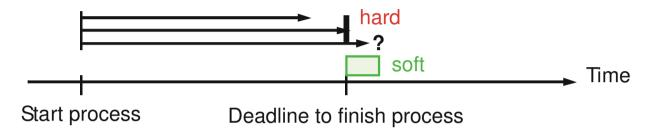
- Control of temperature in a chemical plant
 - -driven by interrupts from external devices
 - -these interrupts occur at irregular and unpredictable intervals
- Example: Control of a flight simulator
 - -execution at periodic intervals
 - -scheduled by a timer service which the application requests from the OS

Common characteristics:

- -internal and external events that occur periodically or spontaneous
- -correctness also depends on meeting time constraints!

Deadlines in Realtime Systems

A deadline represents the latest acceptable time to finish an operation, e.g., for the presentation of a processing result



Hard deadlines:

- should never be violated
- result presented too late (after deadline) has no value for the user
- · violation means severe (potentially catastrophic) system failure
- Example: Nuclear power plant

Soft deadlines:

- deadlines are not missed by much
- in some cases the deadline may be missed, but not too many deadlines are missed
- presented result still has some value for the user
- Example: train/airplane arrival / departure

Realtime System - Requirements

Primary goal:

- deterministic behaviour according to specification
- results in a variety of requirements

Mandatory requirements:

- Predictable (fast) handling of time-critical events
- Adequate schedulability
- Stability under overload conditions

Desirable requirements:

- Multi-tasking capabilities
- Short interrupt latency
- Fast context switching
- Control of memory management
- Proper scheduling
- Fine-granularity of timer services
- Rich set of interprocess communication and synchronisation mechanisms

Multimedia Systems

A new application area for real-time systems with special characteristics:

- Typically soft real-time and not (that) critical
- Requirements may often be adapted to ensure proper handling, e.g., scaling of data streams to available bit rates

Characteristics

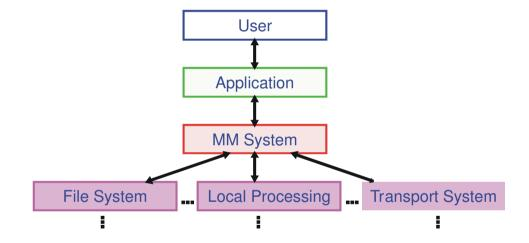
- Periodic processing
- Large bandwidth
- End-to-end guarantees
- Fault-tolerance
- Fairness
- Standardization

3.3 QoS - Definition

Quality of Service =

"well-defined and controllable behavior of a system according to quantitatively measurable parameters"

Layer model



Different service objects:

- Media / Streams
- Tasks
- Memory areas

QoS - Layer Model (1)

Examples: both qualitative / quantitative description

Perception QoS

- Tolerable Synchronisation Drift
- Visual Perceptability

Application QoS

- Media Parameters
- Media (Transmission) Characteristics

System QoS

- CPU Rate / Usage
- Available Memory

QoS - Layer Model (2)

Communication QoS

- Packet Size / Rate
- Bandwidth
- End-to-End Delay

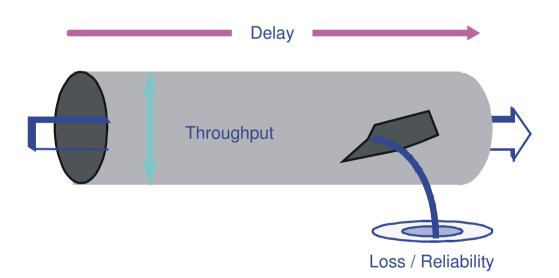
Device QoS

- Seek / Data Transfer Rate
- Sample Rate / Resolution

QoS Parameters – Example: Transport System

Common parameters concerning the Transport System are:

- Throughput
- Delay / Jitter
- Loss / Reliability



But also:

- Security
- Cost
- Stability (Resilience)

QoS Parameter Example

Delay

- Maximum end-to-end delay for transmission of one packet
- Delay jitter = maximum variance of transmission times

Throughput

- Maximum long-term rate = maximum amount of data units transmitted per time interval (e.g. ,packets or bytes per second)
- Maximum burst size
- Maximum packet size

Loss

- Sensitivity class: ignore / indicate / correct losses
- Loss rate = maximum number of losses per time interval
- Loss size = maximum number of consecutively lost packets

Service Classes

Guaranteed Service

- Values or intervals of QoS parameters
 - Sdeterministic (at any time)
 - Sstatistical (consider a time interval or a certain propability)

$$QoS_{min} \le P \le QoS_{max}$$

Predictable Service

- consider history
 - Sfrom the very beginning of calculation
 - Sin a shifting time window
- "if it was like that in the last ..., you can rely on ..."

Best Effort Service

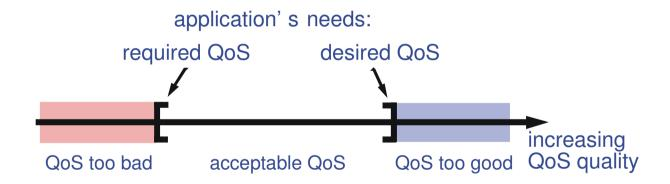
no quarantees given

QoS Intervals (1)

Parameter values result in

- inacceptable regions
- acceptable regions

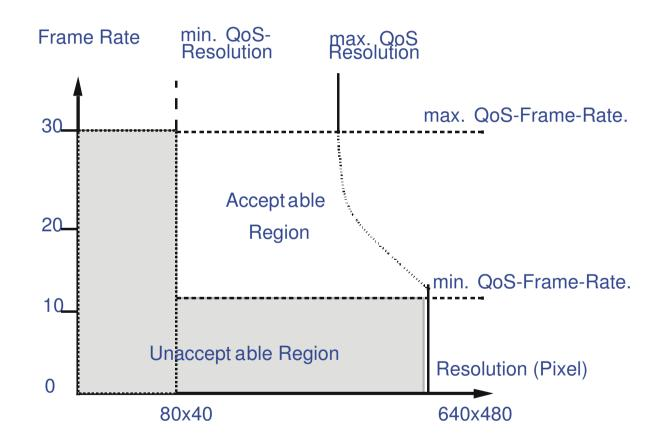
of QoS in one-dimensional intervals



- Below required QoS level no useful service
- Above required QoS level unnecessary (useless) resource consumption / cost

QoS Intervals (2)

Also: multidimensional intervals



3.4 Resources

Classification

By functionality

- active resources
 - · actively fulfill a certain task
 - · e.g., processor, network adapter
- passive resources
 - provide "space"
 - e.g., memory, frequency spectrum, file system

By availability for concurrent usage

- exclusive
- shared

By occurence

- single
- multiple

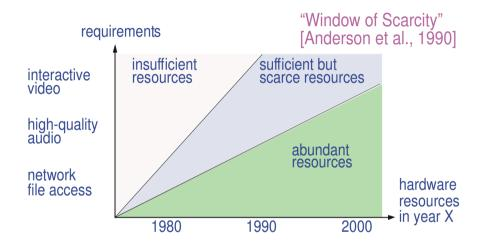
Common parameter:

"Capacity" - allows quantitative description

Resources - Availability

Starting point:

scarce, but sufficient resources



Goal

Provide best service at the lowest possible cost

Conclusion

 We need resource management in all components of a multimedia system!

Relationship Between QoS and Resources

QoS before processing

Data in

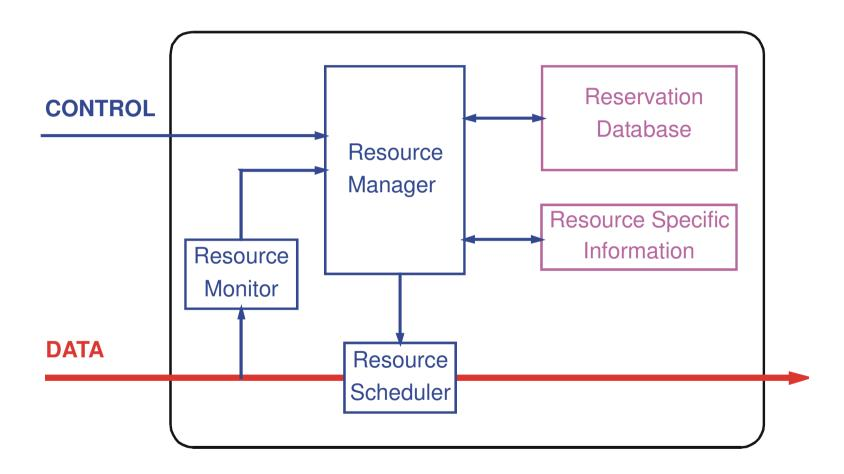
Processing, using a

Resource with certain capacity

QoS after processing

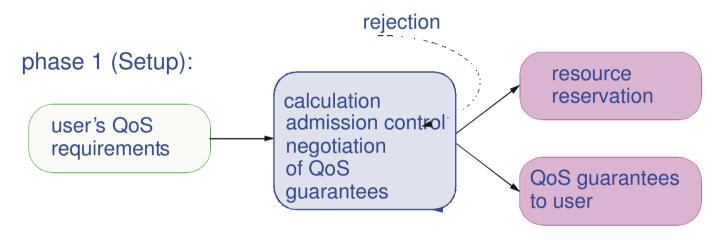
Data out

Architecture



3.5 Providing QoS

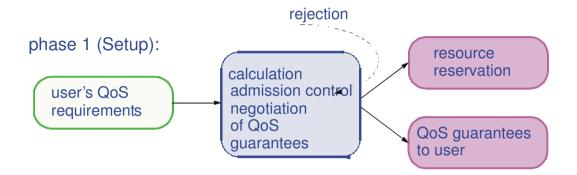
Resource Management Phases



phase 2 (Dat a processing):



3.5.1 QoS Provisioning – Setup Phase



Definition of required parameters

· implicitly or explicitly by application or user

Distribution and Negotiation

Translation between different layers

especially if they use different semantics / notations

Transformation

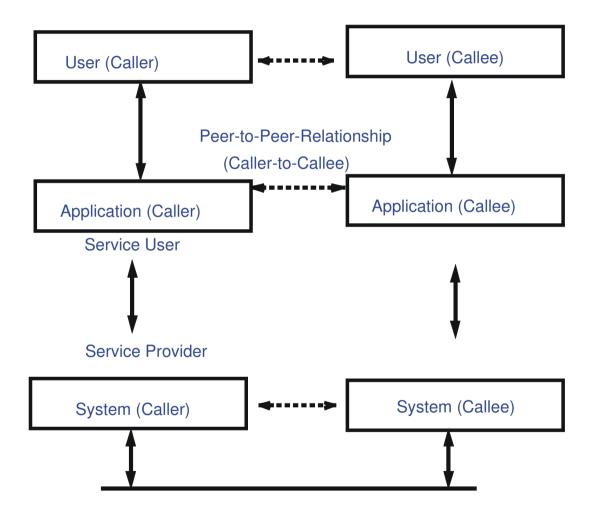
QoS parameter => Resource requirements

Allocation and coordination of resources

along path(s) from source(s) to sink(s)

QoS Calculation and Negotiation

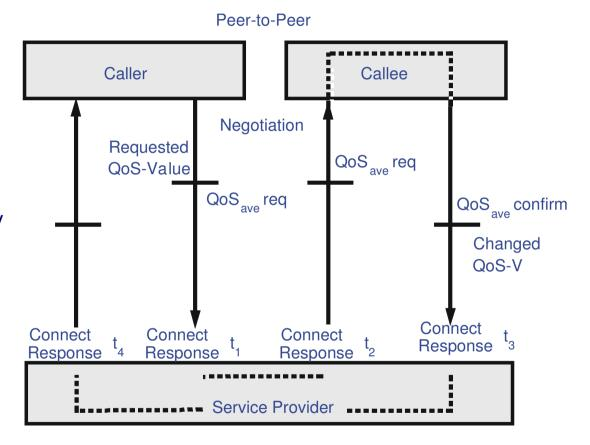
Model



QoS Negotiation (1)

Bilateral peer-to-peer

- service provider may not modify requested QoS parameters
- only service user at receiver side may modify (lower) value(s) in the confirmation message



QoS Negotiation (2)

Bilateral layer-to-layer

- only between adjacent layers
 - between local service users and providers
 - between sender and network

Unilateral

- no modification of requested QoS parameters allowed, but just accept or reject
- receiver may accept QoS parameter although he cannot meet them
 - example: color TV broadcast

Hybrid

- uses unilateral mode for a certain bilateral layer-to-layer negotiation
 - · example: broadcast/multicast communication
 - ===> heterogeneity of receivers

Further:

- trilateral for information exchange
- trilateral for a limited target value

Admission Control

The system checks whether requested resources are and will be available. Especially important for shared resources:

- CPU
- network paths
- buffer space.

A simple rule

Check whether the sum of the resources already in use and new request(s) is less or equal to the available resource capacity.

More specific: check for

- schedulability
- availability of buffers (space)
- bandwidth

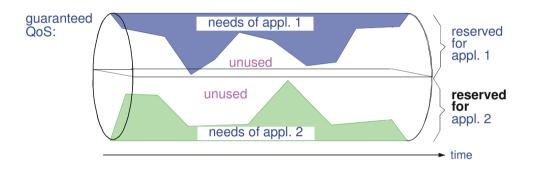
Note:

- strong relationship with Pricing / Billing
- efficient mechanisms will use "economic feedback" to prevent users from always requesting the maximum

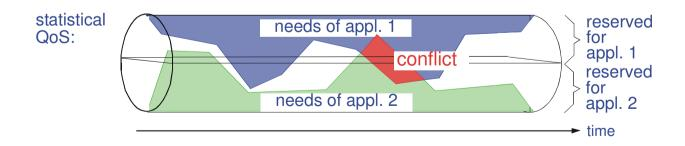
Resource Reservation

Fundamental concept for the reliable provision of QoS guarantees!

pessimistic - results in Guaranteed QoS



optimistic - results in Statistical QoS



Resource Reservation Aspects - Example

Example

Communication System ===> variety of aspects

Reservation Models

- Sender-initiated
- Receiver-initiated
- Explicit vs. Implicit
- Out-of-Band vs. In-Band

Reservation Style

- Semantics and Notation
- Heterogeneity and multicast support

Reservation Protocols

- IP V.5: ST-II
- RSVP (Resource reSerVation Protocol)

3.5.2 QoS Provisioning – Data Processing Phase

phase 2 (Dat a processing):



Maintain resource reservations

Use:

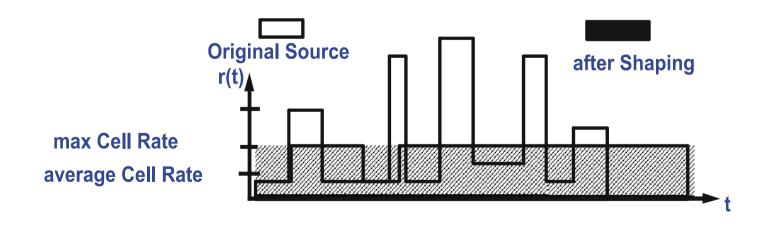
- adequate traffic shaping (to ensure characteristics of processed data)
- Scheduling algorithms
- feedback and adaption of the streams

Shaping

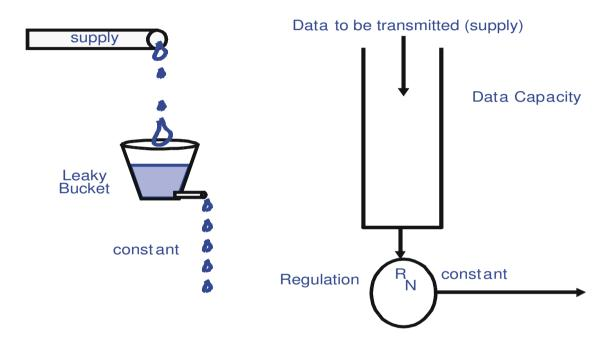
Characteristics of Multimedia Traffic:

- bursty
- concurrent requests may cause problems though quarantees could be met (e.g., buffer overflow)

Basic principle



Shaping – Leaky Bucket Algorithm



Bucket Size

 determines maximum capacity till overflow (drop) and possible delay

Other Algorithms

- Token Bucket Algorithm
- Token Bucket Algorithm with Leaky Bucket Rate Control

Loss Handling

Error Detection

by means of redundancy / checks / analysis

Loss handling algorithms fall into two basic categories:

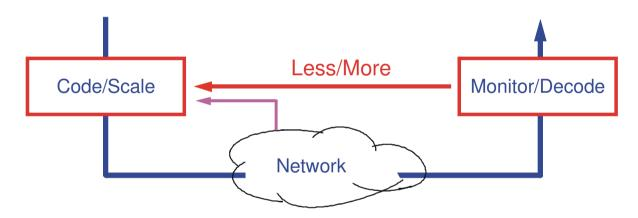
- Retransmission
 - Go-back-N retransmission
 - Selective retransmission
 - Using partially error-free streams
- Prevention
 - Forward Error Correction (FEC)
 - Priority Coding
 - Slack Automatic Repeat Request

Adaption - Feedback Control

Monitor the load of network and local end-system resources

If significant changes occur, take appropriate action to reduce generated load:

- Explicit communication receiver tells sender to slow down
- Completely in network on a hop-by-hop basis
- By feedback from congested network nodes to the sender.



Variety of possible reactions

- e.g., layered transmission
- adaptive degradation of the stream quality
- ...

3.6 QoS Architectures

Examples (communication layer)

- Heidelberg Transport System (HeiTS)
 - uses ST-II (IPv5)
- Internet Integrated Services
 - use existing infrastructure, but deploy dedicated handling of flows (streams) in the transfer system
 - Resource Reservation Protocol RSVP to support heterogenous needs
- Differentiated Service
 - Granularity based on the TOS (Type Of Service) IP Header Field
 - Define service classes, negotiate service level agreements and ensure dedicated treatment of flows that behave as described
- IPv6
 - QoS support was an important design criterion from the beginning
 - Dedicated header fields to allow classification / dedicated treatment of flows